

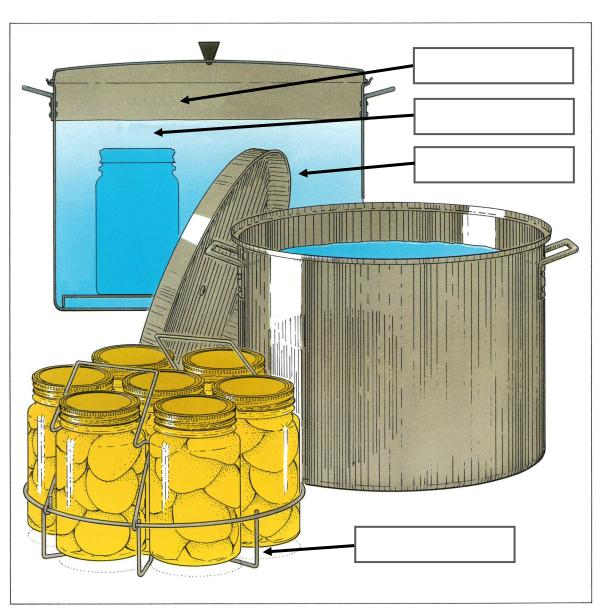


#### **HOME FOOD PRESERVATION Activity - Boiling Water Canner Parts**

Fill in the boxes with each of the parts of a boiling water canner.

Water covering jars Canning rack Airspace in canner

Cover/lid



Source: National Center for Home Food Preservation https://nchfp.uga.edu

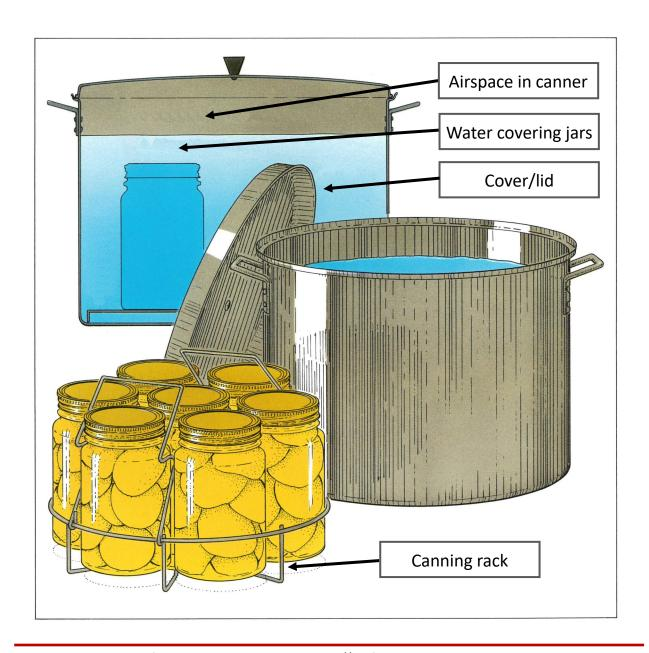






# HOME FOOD PRESERVATION Answers - Boiling Water Canner Parts

Identify canner parts.



Source: National Center for Home Food Preservation https://nchfp.uga.edu

Nebraska Extension is a Division of the Institute of Agriculture and Natural Resources at the University of Nebraska–Lincoln cooperating with the Counties and the United States Department of Agriculture.







Gasket

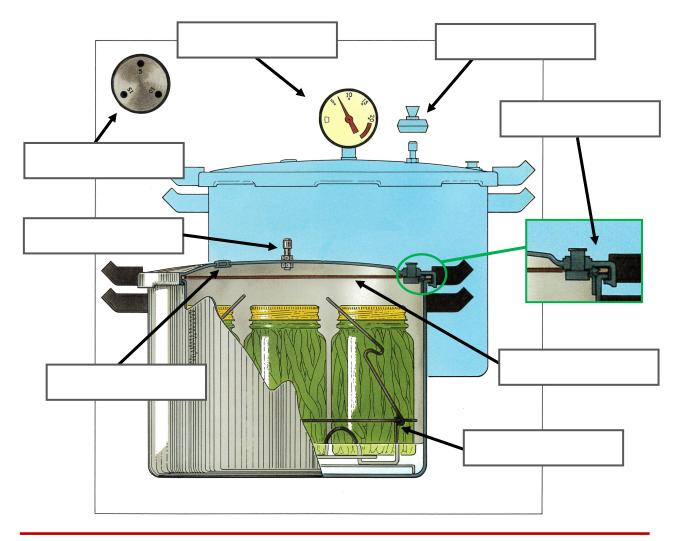
# HOME FOOD PRESERVATION Activity - Pressure Canner Parts

#### Fill in the boxes with each of the parts of a pressure canner.

Weighted Gauge Dial Gauge Jar rack

Overpressure Plug Cover Lock Vent Port (Steam Vent)

Pressure Regulator (Safety Counterweight)



Source: National Center for Home Food Preservation https://nchfp.uga.edu

Nebraska Extension is a Division of the Institute of Agriculture and Natural Resources at the University of Nebraska–Lincoln cooperating with the Counties and the United States Department of Agriculture.

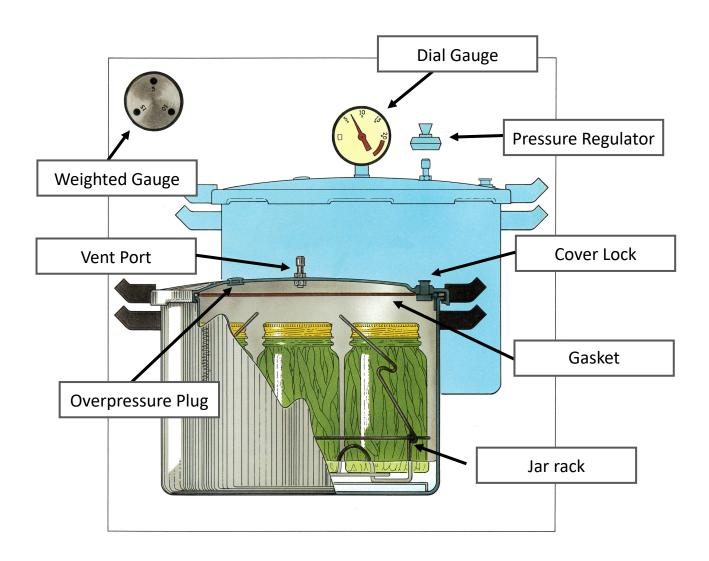






### HOME FOOD PRESERVATION Answers - Pressure Canner Parts

Identify canner parts.



Source: National Center for Home Food Preservation https://nchfp.uga.edu

Nebraska Extension is a Division of the Institute of Agriculture and Natural Resources at the University of Nebraska–Lincoln cooperating with the Counties and the United States Department of Agriculture.

